STRATO 230

SPECIFICATIONS		
MOUNTING		CEILING RECESSED
POWER	[W]	21
LAMP		built-in LED
LUMINOUS FLUX*	[lm]	2160
LIGHT COLOUR	[K]	3000
CRI		>90
BEAM ANGLE	[°]	-
AVERAGE LIFETIME	[h]	L80/B50.000
LUMINOUS EFFICACY	[lm/W]	102

POWER SUPPLY 220-240V AC 50/60 Hz [V] [A] LED-DRIVER **INCLUDED** DIMMING NO THROUGH-WIRING NO

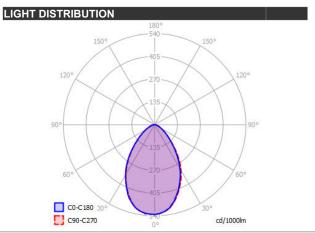
MATERIAL ALUMINUM **INGRESS PROTECTION** IP44 PROTECTION CLASS Ш **NET WEIGHT** 0,86 [kg] **GROSS WEIGHT** [kg] 0,90

WHITE ~RAL9003 COLOUR (HOUSING)

CUT-OUT Ø215 [mm] RECESSED DEPTH (H) [mm] 95

*Luminous flux values are nominal LED data at a operating temperature of 25° C





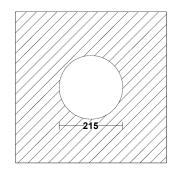
OPTIONS / OPTIONAL ACCESSORIES

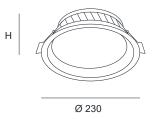
Colours

white

CUT OUT DIMENSIONS

FIXTURE DIMENSIONS

















www.dlslighting.com

